# Føbruary Snack Tales



## Føbruary Snack Tales



## Choc-o-Bananas

#### Ingredients:

- \* Bananas
- Melting chocolate
- Sprinkles, nuts, or coconut for topping
- 1. Peel banana, then slice in half and insert a popsicle stick in the cut end. Freeze for an hour.
- 2. Melt your chocolate on the stove in a melting pot, or in a microwave safe bowl in the microwave.
- 3. Dip the frozen bananas in melted chocolate, then sprinkle your topping of choice on top. Place bananas back in freezer for an hour, then enjoy your tasty frozen treat!

### Baked Banana in Skin

#### Ingredients:

\* Bananas

\* Sugar

\* Cinnamon


- Chocolate chips
- 1. Preheat oven to 350 degrees.
- 2. Lay a banana on its side, and make a long slit through the banana skin from top to bottom. Lay it, slice side up, in an ungreased pan.
- 3. Tuck some cinnamon and sugar inside the banana skin with a knife.
- 4. Bake for 20 minutes.
- 5. Scoop out the insides with a fork for a delicious treat!




Novi Public Library Youth & Teen Services Department 248-349-0720 www.novilibrary.org 9/19 KI

### Books to Read Along:


Gorillas Go Bananas by Patrick Wensink Curious George by H. A. Rey Earth Space Moon Base by Ben Joel Price











Novi Public Library Youth & Teen Services Department 248-349-0720 www.novilibrary.org 9/19 KI